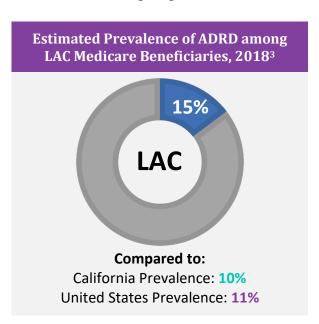
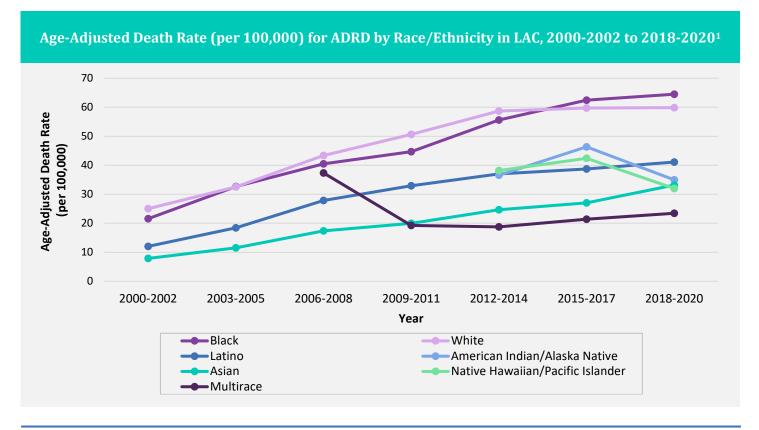
Snapshot of Alzheimer's Disease and Related Dementias in Los Angeles County

Alzheimer's disease and related dementias (ADRD) is a growing public health issue in Los Angeles County (LAC). In 2020, ADRD was the 3rd leading cause of death in LAC, accounting for over 6,600 deaths.¹ Alzheimer's disease (AD) is the most common type of dementia. Currently, more than 166,000 individuals aged 65 and older have AD alone in LAC.² By 2040, this number is expected to increase by 150% and impact more than 405,000 individuals. This snapshot provides LAC-specific data on ADRD, AD, and caregiving.

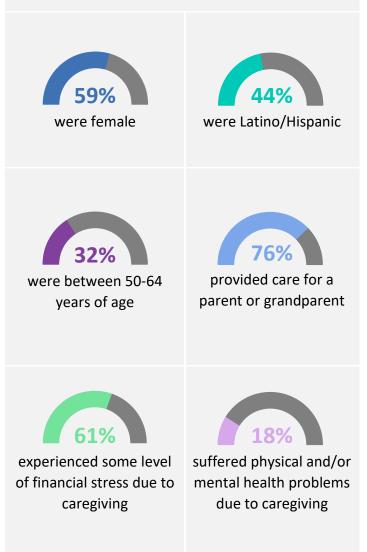
Estimated Number and Percent Change in People 65+ with AD by Race/Ethnicity in LAC, 2019 and 2040 ²			
Race/Ethnicity	2019	2040	% Change
Non-Latino White/Caucasian	72,055	142,764	98%
Asian American/ Pacific Islander	31,245	68,225	118%
Black/African American	13,962	35,341	153%
Other	2,173	6,072	179%
Latino	47,422	152,980	223%





Caregivers for Individuals 18+ with Dementia and Cognitive Impairment in LAC, 2019-2020⁴

In 2019-2020, about 322,880 LAC adults reported providing care for individuals aged 18 years or older with dementia and cognitive impairment in the last 12 months, representing 2% of the County's adult population. Among these caregivers:



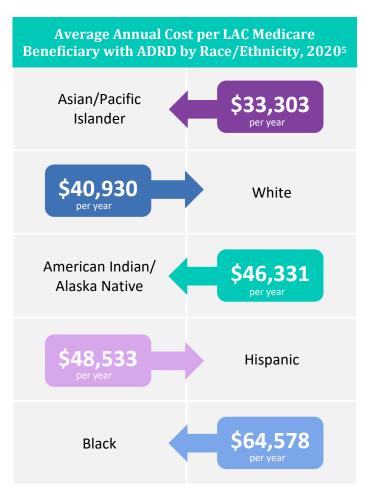
Average Annual Medicare Costs for Individuals with ADRD in LAC, 2020⁵

Average Annual Cost per LAC Medicare Beneficiary with ADRD:

\$42,820 per year

Average Annual Cost for LAC Medicare Claims with ADRD as the Primary Reason for Care:

\$1,629 per beneficiary



References

- California Department of Public Health. (2020). Community Burden of Disease and Cost Engine Tool. https://skylab.cdph.ca.gov/communityBurden/
- 2. Ross, L, Beld, M, and Yeh, J. (2021). Alzheimer's Disease and Related Dementias Facts and Figures in California: Current Status and Future Projections. Report prepared for the California Department of Public Health, Sacramento, CA at the Institute for Health and Aging, University of California, San Francisco, CA.
- 3. Centers for Medicare & Medicaid Services. (2018). Medicare Chronic Conditions Dashboard: County level. Alzheimer's Disease/Dementia Prevalence: State to National Ratio. County Chronic Condition Dashboard. MicroStrategy (cms.gov)
- 4. California Health Interview Survey. CHIS 2019 and 2020 Adult Public Use Files. Los Angeles County Data Files. Los Angeles, CA: UCLA Center for Health Policy Research, Los Angeles, CA. October 2021.
- 5. Centers for Medicare & Medicaid Services. (2020). Mapping Medicare Disparities. https://data.cms.gov/mapping-medicare-disparities

Healthy Brain LA